2.2 Relational Model (RM)

- Relational Model by Codd (1970): mathematical foundation: set theory,
- only a single structural concept Relation,
- entity/object types and relationship types are uniformly modeled by **relation schemata**.
- properties of entities/objects and relationships are represented by attributes (in the relation schemata).
- a relation schema consists of a name and a set of attributes,
 Continent: name, area
- each attribute is associated with a domain that specifies the allowed values of the attribute. Often, attributes also can have a null value.
 Continent: name: VARCHAR(25), area: NUMBER
- "First Normal Form": only domains of atomic datatypes, no records, lists, sets etc.
- A **(relational) database schema R** is given by a (finite) set of (relation) schemata. Continent: ...; Country: ...; City: ...; encompasses: ...; isMember: ...
- for every relation, a set of (primary) key attributes is distinguished

45

2.2.1 Relations

- A (database) state associates each relation schema to a relation.
- elements of a relation are called *tuples*.
 Every tuple represents an entity or a relationship. (name: Asia, area: 4.5E7)
- relations are unordered. Columns are also unordered.

Example:

Continent				
<u>name</u>	area			
VARCHAR(20)	NUMBER			
Europe	10523000			
Africa	30221500			
Asia	44614500			
North America	24709000			
South America	17840000			
Australia	9000000			

Relations: Example

Continent					
name	area				
Europe	10523000				
Africa	30221500				
Asia	44614500				
North America	24709000				
South America	17840000				
Australia	\$000000				
	<u> </u>				

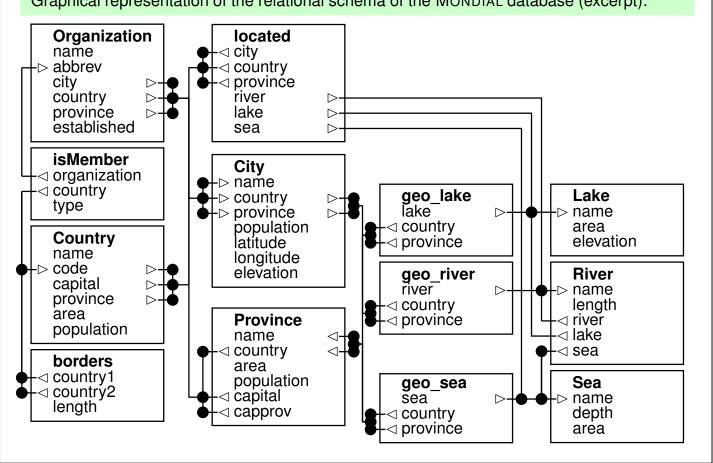
Country				
name	area			
Germany	D	83536115	356910	
Sweden	S	8900954	449964	
Russia	R	143666931	17075200	
Poland	PL	38642565	312683	
Bolivia	BOL	1098580	7165257	

encompasses				
country	percent			
VARCHAR(4)	VARCHAR(20)	NUMBER		
R	Europe	20		
R	Asia	80		
D	Europe	100		

- with referential integrity constraints (to be explained later)
- references to keys

Graphical representation of the relational schema of the MONDIAL database (excerpt): Organization located

47



DEVELOPMENT OF A DATABASE APPLICATION

(cf. 3-Level-Architecture, Slide 6 and Slide 44)

Conceptual Design: structuring of the requirements for the representation of the relevant excerpt of the real world:

- independent from the database system to be used (phys. level),
- independent from the detailed views of the users (external schema),

results in the **conceptual schema**, in general an ER schema (or specified in UML).

Implementation Design: Mapping from the conceptual schema to the notions of the database system to be used.

The result is the **logical schema**, usually a relational schema (or an object-oriented schema, or – in earlier times – a network database schema).

- this mapping is described next,
- then realize it in the database (SQL) ...

49

DEVELOPMENT OF A DATABASE APPLICATION (CONT'D)

Physical Design: definition of the actual storage and appropriate auxiliary data structures (for enhanced efficiency).

 don't worry: creating the logical schema in an SQL database automatically creates a structure on the physical level (this is the advantage of having the relational model as a kind of an abstract datatype that is implemented in a standardized way by relational databases).

Detailed Physical Design: optionally/later: finetuning of the physical level.

Implementation of the External Level:

- clarify the requirements on the external level by using the conceptual model, adapt to daily users' needs (forms, presentations, reports, data exchange interfaces, ...),
- implement the external level based on the logical model.

Note:

"Classical" database design is restricted to the modeling of (static) structures, not considering the (dynamic) processes resulting from the execution (see UML).

2.3 Logical Schema: Mapping ERM to RM

Starting with the ER schema, the relational schema is designed.

[Overview slide]

Let E_{ER} an entity type and R_{ER} a relationship type in the ERM.

- Entity types: $(E_{ER}, \{A_1, \dots, A_n\}) \to E(A_1, \dots, A_n),$
- For weak entity types, the key attributes of the identifying entity type must be added.
- · Relationship types:

$$(R_{ER}, \{RO_1: E_1, \ldots, RO_k: E_k\}, \{A_1, \ldots, A_m\}) \to B(E_1_K_{11}, \ldots, E_1_K_{1p_1}, \ldots, E_k_K_{k1}, \ldots, E_k_K_{kp_k}, A_1, \ldots, A_m),$$
 where $\{K_{i1}, \ldots, K_{ip_i}\}$ are the primary keys of $E_i, 1 \le i \le k$.

Renaming of foreign key attributes is allowed
 (e.g. coinciding attribute names in different referenced keys)

In case that k=2 and a (1,1) relationship cardinality, the relation schema of the relationship type and that of the entity type may be merged.

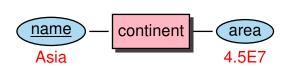
• Aggregate types can be ignored if the underlying relationship type is mapped.

51

ENTITY TYPES

$$(E_{ER}, \{A_1, \ldots, A_n\}) \rightarrow E(A_{i_1}, \ldots, A_{i_k})$$

where $\{A_{i_1}, \dots, A_{i_k}\} \subseteq \{A_1, \dots, A_n\}$ are the scalar (i.e., not multivalued) attributes of E_{ER} – multivalued attributes are mapped separately.



Continent			
<u>name</u>	area		
VARCHAR(20)	NUMBER		
Europe	10523000		
Africa	30221500		
Asia	44614500		
North America	24709000		
South America	17840000		
Australia	9000000		

The candidate keys of the relation are the candidate keys of the entity type.

MULTIVALUED ATTRIBUTES

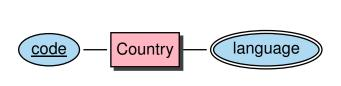
... one thing left:

Attributes of relations must only be single values.

$$(E_{ER},\{A_1,\ldots,A_i,\ldots,A_n\})$$
 where A_i is a multivalued attribute $\to E_A_i(K_1,\ldots,K_p,A_i)$

where $\{K_1,\ldots,K_p\}$ are the primary keys of E. (renaming is allowed, especially if there is only one key attribute)

 $\{K_1,\ldots,K_p,A_i\}$ are the primary keys of the relation E_A_i .

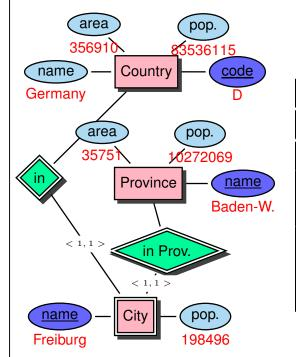


Languages			
country language			
D	German		
CH	German		
СН	French		

53

WEAK ENTITY TYPES

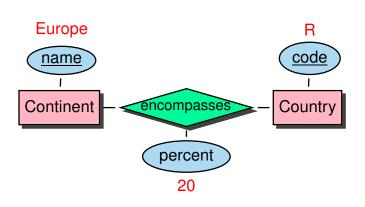
For weak entity types, the key attributes of the identifying entity type(s) must be added.



City				
name	country	province	population	
Freiburg	D	Baden-W.	198496	
Berlin	D	Berlin	3472009	
Freiburg	СН	FR	NULL	
Cordoba	E	Andalucia	328326	
Cordoba	RA	Cordoba	1207774	

RELATIONSHIP TYPES

$$(R_{ER},\{RO_1:E_1,\ldots,RO_k:E_k\},\{A_1,\ldots,A_m\})
ightarrow B(E_1_K_{11},\ldots,E_1_K_{1p_1},\ldots,E_k_K_{k1},\ldots,E_k_K_{kp_k},\ A_1,\ldots,A_m)$$
 where $\{K_{i1},\ldots,K_{ip_i}\}$ are the primary keys of $E_i,1\leq i\leq k$. (it is allowed to rename, e.g., to use *Country* for *Country.Code*)



encompasses				
country	percent			
VARCHAR(4)	VARCHAR(20)	NUMBER		
R	Europe	20		
R	Asia	80		
D	Europe	100		

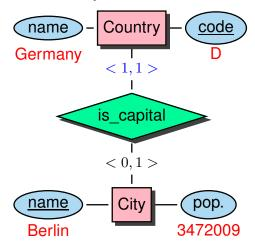
• Note: for references to weak entity types, the global key must be used (exercise: located_on as an n:m relationship between cities and islands).

55

Relationship Types: 1:n-Relationships

In case that k=2 (binary relationship) and a (0,1)- or (1,1)-relationship cardinality (i.e., n:1-relations), the relation schema of the relationship type and that of the entity type can be merged (into the relation schema for the entity type)

Example: the "capital" relationship can be merged into the "country" table (or, less intuitively, into the "city" table, where the <0,1> indicates that it would generate lots of NULL values).

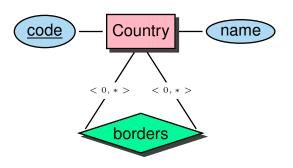


Country					
name	code	population	capital	province	
Germany	D	83536115	Berlin	Berlin	
Austria	Α	8023244	Vienna	Vienna	
Canada	CDN	28820671	Ottawa	Quebec	
Bolivia	BOL	7165257	La Paz	Bolivia	

Other examples: headquarters of organizations, flows_into (the latter is a bit more complex because a river flows into another river, a lake, or a sea).

Recursive Symmetric Relationship Types

- recursive non-symmetric relationship types (river-flowsInto): use role names as column names.
- recursive symmetric relationship types (borders): invent column names
 - Symmetric storage would introduce redundancy and risk for inconsistencies.
 Store only one direction and create a symmetric SQL view from it (belongs to the "external level" of the 3-level-architecture)



borders				
country1	length			
D	F	451		
F	F D			
D	CH	334		
СН	F	573		
:	:	:		

SQL view (see later)

CREATE VIEW symmborders AS

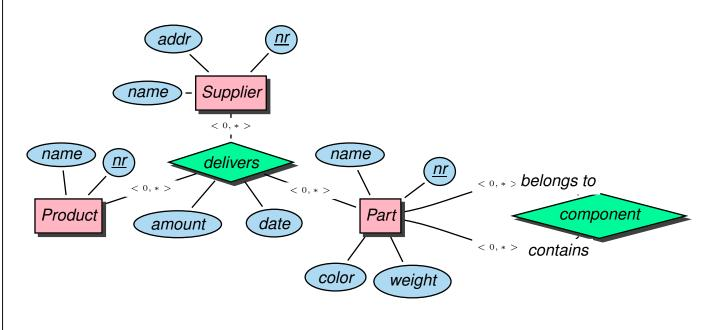
(SELECT * FROM borders) UNION (SELECT country2, country1, length FROM borders)

57

EXERCISE

Exercise 2.4

Give a relational schema for the following ER schema:



2.4 Relational Databases – Formalization

SYNTAX

(note the similarities with first-order logic)

- A (relational) signature is a set of relation schemata $R_i(\bar{X}_i)$.
- a **relation schema** $R(\bar{X})$ consists of a name (here, R) and a finite set $\bar{X} = \{A_1, \dots, A_m\}$, $m \ge 1$ of attributes.

 \bar{X} is the **format** of the schema.

- a **(relational) database schema R** consists of a relational signature (i.e., a set of (relation) schemata), optionally with **integrity constraints**.
- · alternative notations for relation schemata:
 - abbreviation: $R(A_1, \ldots, A_n)$ instead of $R(\{A_1, \ldots, A_n\})$.
 - if the order of the attributes $\{A_1,\ldots,A_m\}$ is relevant (i.e., for representation as a table), \bar{X} is denoted as a vector $[A_1,\ldots,A_m]$.

59

RELATIONAL DATABASES - FORMALIZATION: DOMAINS

Consider a relation schema $R(\bar{X})$

- each attribute $A \in \bar{X}$ is associated to a (non-empty) **domain** of atomic values, called dom(A).
- $dom(\bar{X}) := dom(A_1) \times \ldots \times dom(A_m)$.
- Example: Continent(name, area)
 dom(continent.name) = VARCHAR, dom(continent.area) = NUMBER
 dom(Continent) = VARCHAR × NUMBER

Note the following:

- the assignment of domains to attributes belongs to the **database schema**.
- in first-order logic, the definition of the domain of a structure belongs to the **semantics**.

RELATIONAL DATABASES - FORMALIZATION: SEMANTICS

- A (relational) database (or, more explicitly, a database state) S (over $\mathbf{R} = \{R_1(\bar{X}_1), \dots, R_n(\bar{X}_n)\}$) is a relational structure over \mathbf{R} .
- A relational structure S associates each $R_i(\bar{X}_i)$ to a relation $S(R_i)$ over \bar{X}_i .
- elements of a relation are called tuples.
 (every tuple represents an entity or a relationship.)
 Note: as a set of tuples, there cannot be two tuples that have all the same values.
- a **tuple** μ over \bar{X} is a mapping $\mu: \bar{X} \to \mathsf{dom}(\bar{X})$; or, for each individual attribute, $\mu: A \to \mathsf{dom}(A)$.

 $\mathsf{Tup}(\bar{X})$ denotes the set of all tuples over \bar{X} .

Example: Consider tuples in the Continent(name, area) table: $\mu = \boxed{\text{name} \mapsto \text{"Asia", area} \mapsto 44614500}$

with μ (name) = "Asia", μ (area) =44614500

- a **relation** r over \bar{X} is a finite set $r \subseteq \text{Tup}(\bar{X})$ usually represented by a table.
- $\operatorname{Rel}(\bar{X}) := 2^{Tup(\bar{X})}$ is the set of all relations over \bar{X} .

61

PERSPECTIVES: RELATIONAL VS. SET THEORY

- · Relations are sets of tuples.
 - ⇒ relational algebra

Perspectives: Relational vs. First-Order Logic

- database schema = relational signature = first-order signature without function symbols
- database = relational structure = first-order structure (without function symbols)
 (some autors use the term "interpretation" instead of "structure")

Relational theory is based on "classical" logic results:

- ⇒ relational calculus
 - first-order logic
 - finite model theory
 - complexity results
 - (deductive databases)

KEYS

While in the ER model, the keys serve only for an *intuitive* modeling, in relational database design they play an important role for the database performance and for the ability of the database to incorporate and maintain *key constraints*.

The notion of **keys** is defined as for the ER model:

For a set $\bar{K} \subseteq \bar{X}$ of attributes of a relation schema R, a relation $r \in \text{Rel}(\bar{X})$ satisfies the **key constraint** \bar{K} if for all tuples $\mu_1, \mu_2 \in r$:

If $\mu_1(\bar{K}) = \mu_2(\bar{K})$ (i.e., μ_1 and μ_2 coincide on the values of \bar{K}), then $\mu_1 = \mu_2$.

More Concrete Requirements on Keys

(to be formalized on the next slides)

- keys should be minimal: no subset $\bar{K}' \subseteq \bar{K}$ satisfies the key property,
- no "embedded relations" (i.e., partial functional dependencies): for no subset $\bar{X}' \subsetneq \bar{X}$ of the attributes of R, any subset $\bar{K}' \subsetneq \bar{K}$ satisfies the key property wrt. \bar{X}' . [3rd Normal Form, cf. Slide 374; Example see Slide 67]

63

KEYS: ADDITIONAL FORMAL REQUIREMENTS

The relational model provides a more concise formalization of keys (cf. Slide 326 ff. on Normalization Theory for details).

These are based on the definition of **functional dependencies**:

Given a relation $R(\bar{X})$, \bar{V} , $\bar{W} \subseteq \bar{X}$.

r satisfies the functional dependency (FD) $\bar{V} \to \bar{W}$ if for all tuples $\mu_1, \mu_2 \in r$,

$$\mu_1(\bar{V}) = \mu_2(\bar{V}) \Rightarrow \mu_1(\bar{W}) = \mu_2(\bar{W}) .$$

(" $ar{W}$ functionally depends on $ar{V}$ ")

Example 2.4

Consider the relation schema Country(name, code, area, population, capital, capprov).

The following functional dependencies hold wrt. the intended application domain:

 $\{code\} \rightarrow \{name\}, \qquad \{name\} \rightarrow \{code\}$

 $\{code\} \rightarrow \{area, population, capital, capprov\}$

 $\{code\} \rightarrow \{name, code, area, population, capital, capprov\}$

 $\{name\} \rightarrow \{name, code, area, population, capital, capprov\}$

Keys (Cont'd)

- In general, there are more than one key (called **candidate keys**) for a relation schema *R*.
- One of these candidate keys is distinguished (by the designer) to be the **primary key**. In the schema, it is represented by underlining these attributes.

65

KEYS: ADDITIONAL FORMAL REQUIREMENTS

• Formalization of the **Key Constraint**: $\bar{K} \subseteq \bar{X}$ is a possible key of $R(\bar{X})$ if $\bar{K} \to \bar{X}$.

Additionally:

- keys must be minimal, i.e., no subset $\bar{K}'\subsetneq \bar{K}$ satisfies the key property: there is no subset $\bar{K}'\subsetneq \bar{K}$ s.t. $\bar{K}'\to \bar{X}$. (otherwise: take \bar{K}' as key)
- every single attribute should be *fully dependent* on the *complete* key: for every $A \in (\bar{X} \setminus \bar{K})$: there is no subset $\bar{K}' \subsetneq \bar{K}$ s.t. $\bar{K}' \to A$. (otherwise: if there is some attribute that depends only on a part of the key, split this relationship into a separate table, cf. example on Slide 67 and section on Normalization Theory, Slide 326.)

Although looking formally, the second criterion is also easy to understand and prevents bad/dangerous database design.

Keys and Database Design: Example

Country (bad schema)							
Name	Code	Language	Percent	Population	Area	Capital	Province
Germany	D	German	100	83536115	356910	Berlin	Berlin
Switzerland	СН	German	65	7207060	41290	Bern	BE
Switzerland	СН	French	18	7207060	41290	Bern	BE
Switzerland	СН	Italian	12	7207060	41290	Bern	BE
:	:	:	• •		:	:	:

- the database is redundant
- needs more space, less efficient to query
- update anomalies/risks: updating Swiss population requires to update all three lines, otherwise inconsistent information

Dependency analysis:

Keys: {Code, Language} or {Name, Language}, but e.g. already {Code} \rightarrow {Population, Capital}

Split into Country(Name, <u>Code</u>, Population, Capital, Province) and Languages(<u>Code</u>, Language, Percent).

67

Keys and Database Design

- A good ER model and straightforward translation as introduced in the previous section leads to a good relational design
- determining the keys is helpful in validating the design:
- for tables obtained from translating entity types, the keys are the same as in the ER model (for weak entity types: including those of the identifying entity types; cf. Country)
- the handling of multivalued attributes as shown on Slide 53 is a consequence of the functional dependency analysis (same case as in the above example)
- for relations that represent relationship types: see exercise below.

Exercise: Keys of relations obtained from relationships

Discuss how the keys of the relations that are obtained from relationship types are determined. Which alternative scenarios have to be considered?

- consider binary relationships systematically,
- what about ternary relationships?

INCLUSION CONSTRAINTS AND REFERENTIAL INTEGRITY

Consider relation schemata $R_1(\bar{X}_1)$ and $R_2(\bar{X}_2)$. Let $\bar{Y}_1 \subseteq \bar{X}_1$ and $\bar{Y}_2 \subseteq \bar{X}_2$ two attribute vectors of the same length.

 $r_1 = \mathcal{S}(R_1)$ and $r_2 = \mathcal{S}(R_2)$ satisfy an **inclusion constraint** $R_1.\bar{Y}_1 \subseteq R_2.\bar{Y}_2$ if and only if for all $\mu_1 \in r_1$ there is a $\mu_2 \in r_2$ s.t. $\mu_1(\bar{Y}_1) = \mu_2(\bar{Y}_2)$.

Referential Integrity

- if \bar{Y}_2 is the key of R_2 , there is a **referential integrity constraint** from $R_1.\bar{Y}_1$ to $R_2.\bar{Y}_2$.
 - \bar{Y}_1 is called a **foreign key** in R_1 that references $R_2.\bar{Y}_2.$
- encompasses.continent \subseteq Continent.name
- encompasses.country ⊆ Country.code

Referential integrity constraints result from incorporating the *keys* of the participating entities into the table that represents the relationship.

69

NULL VALUES - UNKNOWN VALUES

- up to now, tuples are total functions.
- if for some attribute, there is no value, a null value can be used
 Semantics:
 - "value exists, but is unknown"(e.g., geo-coordinates of some cities)
 - "value does not yet exist, but will exist in the future" (e.g., inflation of a newly founded country)
 - "attribute not applicable" (e.g. "last eruption date" for mountains other than volcanoes)
- a partial tuple over \bar{X} is a mapping s.t.

for all
$$A \in \bar{X}$$
, $\mu(A) \in \text{dom}(A) \cup \{null\}$.

A relation is called **partial** if it contains partial tuples.

2.4.1 Exercise

Exercise 2.5

Consider the relation schema $R(\bar{X})$, where $\bar{X}=\{A,B\}$ and $\mathit{dom}(A)=\mathit{dom}(B)=\{1,2\}$.

- Give $\operatorname{Tup}(\bar{X})$ and $\operatorname{Rel}(\bar{X})$.
- A is a key of R. Which relations $r \in \operatorname{Rel}(\bar{X})$ violate the key constraint?

71